Note: 1. Dimensional tolerances are ±0.1 mm unless otherwise noted.
Note: 2. The figure below shows a cross sectional view of the outer lead bonding area.

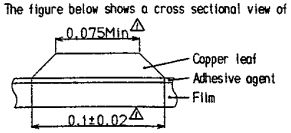

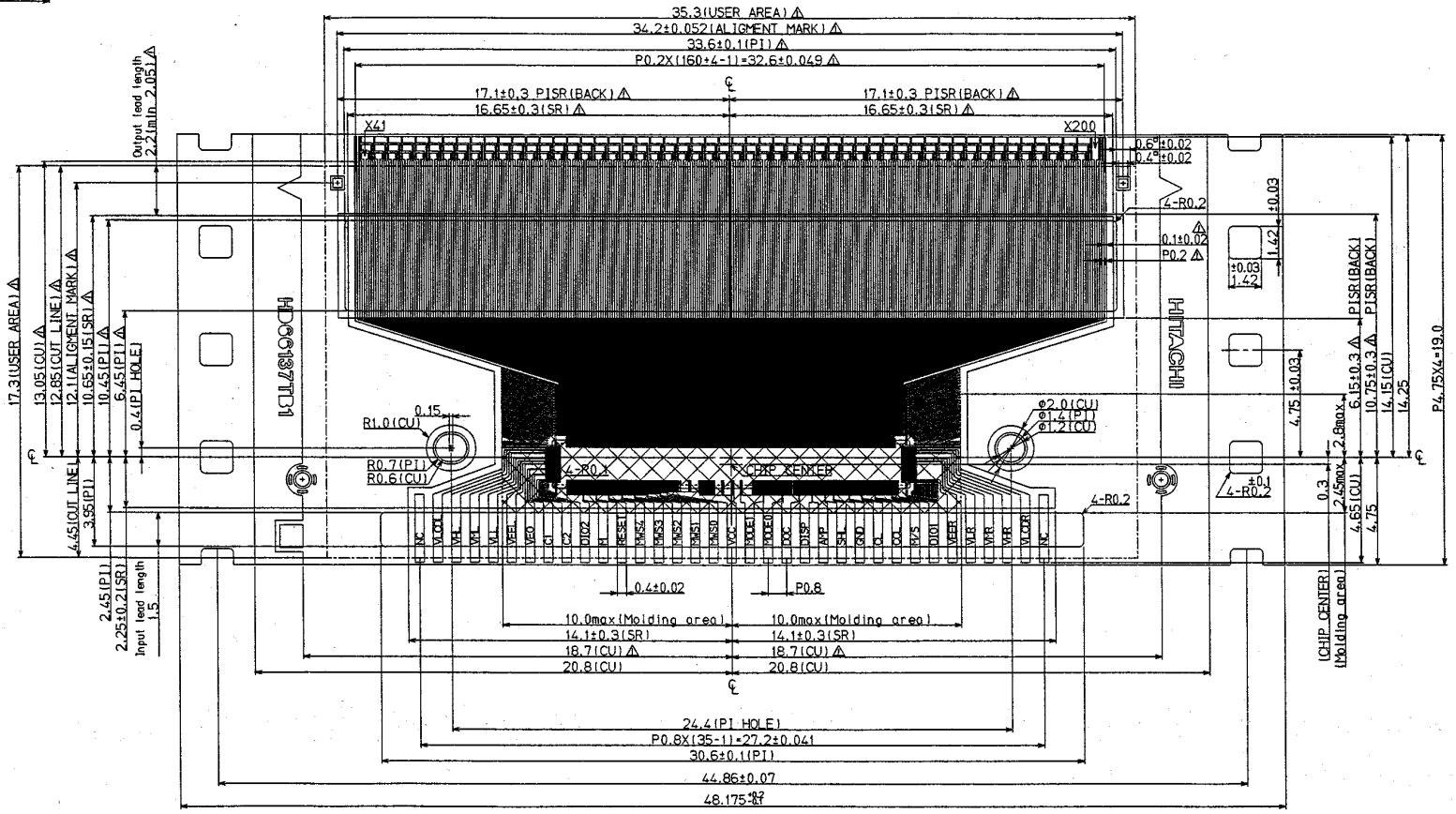

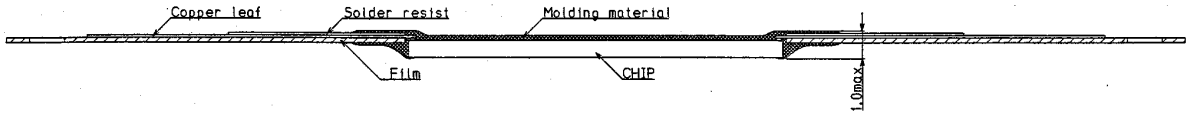

Note: 3. Folding area : Double side coating

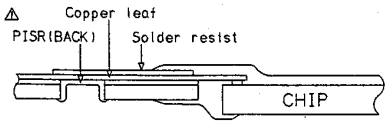

NC	VLCDL	VH	VM	VL	VEEL	VEO	C1	C2	DIO2	M	RESET	MWS4	MWS3	MWS2	MWS1	MWS0	VCC	MODE1	MODE0	DOC	DISP	AMP	SHL	GND	CL	CCL	M/S	DIO1	VEER	VLR	VMR	VHR	VLCDR	NC

Revision	1	99·02·04	H.Yoshida	Output lead pitch 0.18 → 0.2 (25points)			
	2	· ·					
	3	· ·					
Drawing No.	Type Name : HD66137TB1				Drawn	Checked	Approved
	Hitachi,Ltd.				99·02·04 H.YOSHIDA	99·02·04 H.MIURI	99·02·04 M.SUMURA